## NO WASTE METHOD FOR MAKING FLYING GEESE UNITS

(Makes 4 geese units)

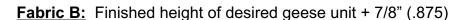


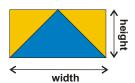


NOTE: These instructions give the formula for making Flying Geese units and do **NOT** give a particular cutting size. Just remember that the width of the finished unit is always twice its height.


Size to cut squares:

Fabric A: Finished width of desired geese unit + 1 1/4" (1.25)

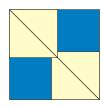




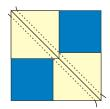


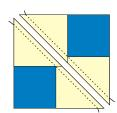


From Fabric A (the geese fabric), cut ONE (1) \_\_\_\_\_ square From Fabric B (the sky fabric), cut FOUR (4) \_\_\_\_ squares



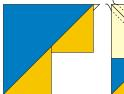
With right sides of fabric together, lay two of the smaller squares on the larger square, as shown. Using a ruler, draw a light pencil line diagonally from top left corner to bottom right corner.

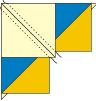


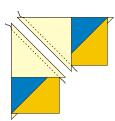


Stitch a scant ¼ inch on both sides of the drawn line. Cut apart on the center drawn line.

**Note:** If your machine does not have an accurate ½ inch foot, draw your stitching lines using a ruler and pencil.







Press seams toward Fabric B. Draw a diagonal line on wrong side of smaller square. With right sides together, lay one of the marked squares on the sewn unit and stitch ¼ inch on both sides of drawn line. Cut apart on drawn line. Repeat with the remaining unit and the remaining smaller square.

Press your 4 geese units open and use them in your favorite quilt blocks!









Instructions and illustrations © 2000 Patti R. Anderson

I created these instructions to share with you, so feel free to use it for your own personal use or to share with your quilt guild.

Note to teachers: Permission to photocopy these instructions is granted for use in class. Any other use must have my written permission. Please tell your friends or students where you got the instructions! Thank you.

patchpieces

| patchpieces | patchpieces | patchpieces | patchpieces | patchpieces | patchpieces | patchpieces | patchpieces | patchpieces | patchpieces | patchpieces | patchpieces | patchpieces | patchpieces | patchpieces | patchpieces | patchpieces | patchpieces | patchpieces | patchpieces | patchpieces | patchpieces | patchpieces | patchpieces | patchpieces | patchpieces | patchpieces | patchpieces | patchpieces | patchpieces | patchpieces | patchpieces | patchpieces | patchpieces | patchpieces | patchpieces | patchpieces | patchpieces | patchpieces | patchpieces | patchpieces | patchpieces | patchpieces | patchpieces | patchpieces | patchpieces | patchpieces | patchpieces | patchpieces | patchpieces | patchpieces | patchpieces | patchpieces | patchpieces | patchpieces | patchpieces | patchpieces | patchpieces | patchpieces | patchpieces | patchpieces | patchpieces | patchpieces | patchpieces | patchpieces | patchpieces | patchpieces | patchpieces | patchpieces | patchpieces | patchpieces | patchpieces | patchpieces | patchpieces | patchpieces | patchpieces | patchpieces | patchpieces | patchpieces | patchpieces | patchpieces | patchpieces | patchpieces | patchpieces | patchpieces | patchpieces | patchpieces | patchpieces | patchpieces | patchpieces | patchpieces | patchpieces | patchpieces | patchpieces | patchpieces | patchpieces | patchpieces | patchpieces | patchpieces | patchpieces | patchpieces | patchpieces | patchpieces | patchpieces | patchpieces | patchpieces | patchpieces | patchpieces | patchpieces | patchpieces | patchpieces | patchpieces | patchpieces | patchpieces | patchpieces | patchpieces | patchpieces | patchpieces | patchpieces | patchpieces |

